









Standard Front & Rear Wipers The front and rear window wipers ensure the clear visibility by keeping the window clean from rain, dust or condensation. Wipers are positioned to minimize the impact on operator's view.



Independent PTO Switch

The standard rear Independent PTO is easily engaged by the simple turn of a knob. A safety interlock prevents the engine from starting if the PTO switch is left on. All models come standard with a selectable manual or automatic PTO option. When the Auto PTO is engaged, the PTO will automatically shut off when the 3-point control is raised, eliminating exposure to the running implements.



Single Lever Joystick Front end loader work is made easier by the use of a single lever joystick. The lever returns to neutral when released. A float position allows the bucket free flotation over the ground surface.

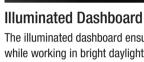
Panoramic Cab View

The large unobstructed windows provide a panoramic view for increased sight lines.

CK4220 STRENGTH AND COMFORT IN ONE MACHINE



Powerful Eco Friendly Engine The Powerful Environmentally Friendly Engine will offer a quiet, smooth running and powerful performance.





Auto PTO


CK4220 comes standard with a selectable manual or automatic PTO option. When the Auto PTO is engaged, the PTO will automatically shut off when the 3-point control is raised, eliminating exposure to the running implements.



HST Transmission twin pedal operation makes your job easier, smoother and safer.



Deluxe Suspension Seat The ergonomically designed, adjustable suspension seat allows the operator to ride in comfort no matter what the task maybe.



Dual Rear Remote Valves valves to accommodate a wide variety of implements.





The illuminated dashboard ensures great visibility

while working in bright daylight or at night.



Power Steering with Tilt The standard power steering minimizes the effort required to make tight, repetitive turns. The steering wheel tilts to adjust for operator needs.



CK4220 delivers power and efficiency with all models featuring performance proven transmissions. The three range HST transmission(Hi/Mid/Low) with



HST Linked Pedal

When the HST linked pedal is engaged, the HST pedal and the engine rpm are synchronized. As the forward or reverse pedal is depressed, engine RPM's increase to provide more torgue for increased load. This reduces fuel consumption and simplifies tractor operation for a variety of utility and loader applications. Only available on HST models.

CK4220 comes standard with dual remote hydraulic



Rear 3 Point Control Lever It come with a standard rear 3-point lever to easily

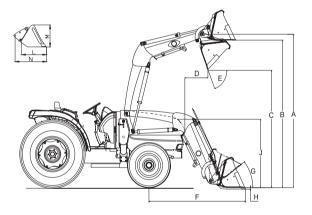
raise and lower the lift arms from outside the tractor when attaching implements.



Front End Loader

KIOTI KL4010 front end loader is specifically designed for the CK Series, providing efficient performance with single lever joystick control and a dual lever quick attach bucket.

The loader is designed to be quickly and easily attached and detached with the assistance of a built-in parking stand. KL loader series utilizes the tractor's hydraulic system, single-lever control with float and it comes with a bucket level indicator.



Loader Specification

KL4010
98.4 in. (2,500 mm)
93 in. (2,360 mm)
79.1 in. (2,010 mm)
27.2 in. (690 mm)
48°
62.2 in. (1,580 mm)
28°
5.3 in. (135 mm)
49.6 in. (1,260 mm)
19.9 in. (505 mm)
20.7 in. (526 mm)
26.9 in. (682 mm)
leight 1,835 lbs. (832 kg)
3,464 lbs. (1,571 kg)
2,560 psi
6.9 gpm (26.12 L/min)
60 in. / 66 in.
60 in.: 959 lbs. (435 kg) / 66 in.: 981 lbs. (445 kg
60 in.: 9.39 cu. ft. / 66 in.: 10.10 cu. ft.
1,763.7 lbs. (800 kg)

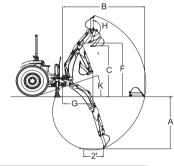
* Specifications and design are subject to change without notice.

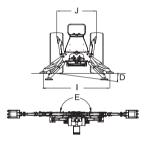
KIOTI TRACTOR PREMIUM CK CAB SERIES

111

Backhoe

The KIOTI KB2475L backhoe lets you trench up to 2,280mm deep with a bucket dig force up to 1,278 kg. The KB2475L backhoe features subframe mounting, responsive two-lever controls with exceptional feathering, hydraulic stabilizers, transport lock and a variety of standard and heavy-dutybuckets.





Backhoe Specifications

MODEL		KB24	75L			
A Digging Depth (Two Foot Flat Bottom)			89.7 in. (2,280 mm)			
B Reach from Center Line of Swing Pivot			125.1 in. (3,180 mm)			
C Loading Height (Bucket at 60°)			72.4 in. (1,840 mm)			
D Maximum Leveling Angle			10°			
E Swing Arc			180°			
F Transport Height (Maximum)			83.5 in. (2,120 mm)			
G Transport Overhang			49 in. (1,245 mm)			
H Bucket Rotation			180)°		
I Stabilizer Spread (Down Position)			68,7 in. (1,	745 mm)		
J Stabilizer Spread (Up Position)			46,4 in. (1,	180 mm)		
K Angle of Departure			21°			
Shipping Weight (Without Bucket)			880 lbs. (399 kg)			
Bucket Digging Force			2,817.5 lbs. (1,278 kg)			
Dipperstick Digging Force			2,105 lbs. (955 kg)			
Operating Pressure			2,466 psi (170 bar)		
Cylinders						
Cylinder	Bore DIA	Retracted Length	Stroke	Rod DIA		
Boom	2.75	24.41	15.12	1.57		
Bucket	2.36	21.06	11.77	1.38		
Dipperstick	2.75	23.5	14.84	1.57		
Swing	2.36	15.67	8.78	1.38		
Stabilizer	2.36	17.56	10.32	1.38		
Bucket Sizes						
Bucket	Teeth Quantity	Struck Capacity	Heaped Capacity	Shipping Weight		
9″ Bucket	3	0.73 cu. ft.	0.87 cu. ft.	46 lbs.		
12" Bucket	3	1.01 cu. ft.	1.24 cu. ft.	56 lbs.		
16" Bucket	3	1.38 cu. ft.	1.76 cu. ft.	64 lbs.		

1.56 cu. ft.

2.11 cu. ft.

2.78 cu. ft.

2.02 cu. ft.

2.82 cu. ft.

4.00 cu. ft.

70 lbs.

94 lbs.

114 lbs.

* Specifications and design are subject to change without notice.

18" Bucket

24" Bucket

36" Bucket



ISO 9001 NO.954596



SPECIFICATIONS

MODEL		CK4220 C HST	STANDARD EQUIPMENT
ENGINE			• 4WD
Model		3B183LWH-A	Rear PTO
Туре		3 Cyl., In-line Vertical, Water-cooled 4-cycle diesel engine	Joystick Valve
Engine Max	hp	42hp @ 2800 rpm	• Horn • Head Lamp
Engine Gross	hp	38	Signal Lamp
Rated Revolution rpm	rpm	2,600	Fuel Tank Cap
Displacement	CC	1,826	PTO Cover
Fuel Tank Capacity	L	34	Linked Pedal
DRIVE TRAIN			OPTIONAL EQUIPMENT
Transmission		HST	• Mid PTO
Speeds		3 range	• Front Weight
Differential Lock		Rear Standard	Rear Weight
Brake		Wet Disc	Rear View Mirror
РТО Туре		Independent	• 7 Pin Socket • Rear Work Light
Rear PTO (Standard)	rpm	540	Sun Canopy
Mid PTO (Optional)	rpm	2,000	Front Grille Guard
4WD Type		Mechanically Actuated	HST Cruise Control
HYDRAULIC SYSTEM			
Pump		Gear	
Pump Capacity (Max. Flow Rate)	L/min	42.9	
3-Point Hitch		Category I	
Max Lifting Capacity (600mm aft. of hitch)	kg	740	
Hydraulic Lift Control System		Position	
Number of Remote Valves		2 Std. (4 ports)	
Steering		Hydrostatic Power Steering	
TIRE SIZE			
Front Industrial (AG, Turf)		25×8.5-14 (7-16, 27×8.5-15)	
Rear Industrial (AG, Turf)		15-19.5 (11.2-24, 41×14-20)	
TRAVELING SPEEDS			
Forward	km/h	0 ~ 24.44	
Reverse	km/h	0 ~ 16.62	
DIMENSIONS			
Overall Length (Includes 3-pt Hitch)	mm	3,070	
Overall Width (Minimum Tread) mm		1,385	
Overall Height (with Ind. Tires) mm		2,315	
Wheelbase	mm	1,670	
Min. Ground Clearance	mm	340	
Tread Front (AG.)	mm	1,225	
Rear (AG.)	mm	1,210	
Min. Turning Radius (with brake)	mm	2,450	
Weight (with Ind. Tires)	kg	1,513	

* NOTE : Specifications and design are subject to change without notice.



KiotiTractor/

DaedongIndustrial. Co., Ltd. 2493, Nambusunhwan-ro, Seocho-gu, Seoul, Korea

Tel 82-2-3470-7454~9 Fax 82-2-3470-7485 www.daedong.co.kr

Dealer Imprint Area

LIT-CK4220-ALL1